
THE JUDICIAL BUSINESS
OF THE
UNITED STATES COURTS
OF THE
SEVENTH CIRCUIT

2010





## Report on the Business of the Federal Courts of the Seventh Circuit For the Twelve Month Period From January 1, 2010 to December 31, 2010

The following annual report is submitted to the 60<sup>th</sup> annual joint meeting of the Judicial Conference of the Seventh Circuit and the Seventh Circuit Bar Association held on May 15<sup>th</sup> through May 17<sup>th</sup>, 2011 at the Pfister Hotel in Milwaukee, Wisconsin. This report is a collection of statistical data from every court of the circuit and national comparison data for the Circuit Courts of Appeal.


There are a number of people responsible for the collection and assembly of the data contained in these pages. Mr. Steven Schlesinger, Mr. Maurice Galloway and Ms. Malini Lavappa of the Analytical Services and Statistical Division of the Administrative Office were helpful. We thank them for their hard work, professional service and good advice. Also, thanks to Mr. Christopher Conway, Ms. Desiree St. Germain, Mrs. Jeanette King and Ms. Patricia Brodie of the Court of Appeals. This data is available on the Court of Appeals web page at <a href="https://www.ca7.uscourts.gov">www.ca7.uscourts.gov</a>.

This report shows that the federal courts of the Seventh Circuit continue to be busy and productive.

Respectfully submitted,

Gino J. Agnello

Clerk, U.S. Court of Appeals for the Seventh Circuit



# COURT OF APPEALS FOR THE SEVENTH CIRCUIT TABLES

<b>ហ្</b>			
ABLE			
<u>+</u>			
SEVENTH GIRGUIT TABLES			
Ī			
Д >			
<b>и</b>			
7 7 7 1 1			
7 R			
ALS			
APPEALS			
ם טראד ס ד			
<u> </u>			

Appeals Commenced and Terminated During the Twelve Month Periods Ended December 31, 2000 Through 2010

YEAR	FILED	PERCENT OF CHANGE	TERMINATED	PERCENT OF CHANGE
2000	3,419	-0.4	3,804	19.4
2001	3,447	0.8	3,523	-7.4
2002	3,466	0.6	3,333	-5.4
2003	3,418	-1.4	3,275	-1.7
2004	3,399	-0.6	3,349	2.3
2005	3,926	15.5	3,750	12.0
2006	3,518	-10.4	3,839	2.4
2007	3,151	-10.4	3,078	-19.8
2008	3,409	8.2	3,301	7.2
2009	3,245	-4.8	3,468	5.1
2010	3,098	-4.5	3,336	-3.8
AVG.(71-80)	1,384	8.9	1,306	8.3
AVG.(81-90)	2,407	4.7	2,298	5.7
AVG.(91-00)	3,243	1.8	3,283	4.0
AVG.(01-08)	3,461	-0.8	3,472	3.1

Appeals Commenced, Terminated and Pending During the Twelve Month Period Ended December 31, 2010

		CAS	ES COMMEN	ICED			CASES TERMINATED						
							PROCI	EDURAL TER	RMINATION	TERMIN	ATIONS ON T	HE MERITS	
						CASES							
						DISPOSED							
	CASES					OF BY					AFTER	AFTER	CASES
	PENDING			Re-		CONSOL-		BY	BY		ORAL	SUBMISSION	PENDING
CASE TYPE	01/01/10	TOTAL 1	ORIGINAL	OPENED 2	TOTAL	IDATION	TOTAL	JUDGE	STAFF	TOTAL	HEARING	ON BRIEFS	12/31/10
GRIMINAL	617	624	621	3	729	63	165	50	115	501	269	232	512
U.S. PRISONER PETITIONS	207	417	405	12	460	9	340	163	177	111	14	97	164
OTHER U.S. CIVIL	106	156	155	3	155	4	51	10	41	100	61	39	109
PRIVATE PRISONER PETITIONS	359	616	581	35	715	2	593	205	388	120	46	74	260
OTHER PRIVATE CIVIL	667	868	861	7	835	69	419	108	311	347	240	107	700
BANKRUPTCY	49	49	49	0	56	15	22	12	10	19	17	2	42
ADMINISTRATIVE CASES	132	169	159	10	191	16	60	26	34	115	64	51	110
ORIGINAL PROCEEDINGS *	14	197	197	0	195	0	29	22	7	166	0	166	16
TOTAL	2,151	3,098	3,028	70	3,336	178	1,679	596	1,083	1,479	711	768	1,913

NOTE: This table includes appeals reopened and remanded, as well as original appeals. This table does not include data for the U.S. Court of Appeals for the Federal Circuit.

<sup>1</sup> Revised

<sup>&</sup>lt;sup>2</sup> Beginning in 2007, the category entitled "REOPENED," which includes all reopened appeals, has replaced the category entitled

<sup>&</sup>quot;REINSTATED." Therefore, data on reopened cases for 2007 and there after are not comparable to data published previously on reinstated cases.

Source of Appeals and Original Proceedings Commenced for the Twelve Month Periods Ended December 31, 2006 Through 2010

			-	-	
Source	2006	2007	2008	2009	2010
ILLINOIS					
NORTHERN	1,069	1,001	1,200	1,167	1,000
CENTRAL	299	278	344	321	321
SOUTHERN	279	237	199	270	261
Indiana					
Northern	286	247	283	246	218
SOUTHERN	406	352	338	330	334
WISCONSIN					
EASTERN	347	303	328	300	346
WESTERN	241	283	244	221	203
BANKRUPTCY	44	55	55	51	49
ADMIN. AGENCY, TOTAL	231	203	244	159	169
I.R.S	16	3	14	11	6
N.L.R.B.	12	14	25	15	35
B.I.A.	185	167	175	109	114
ALL OTHER					
AGENCIES	18	19	30	24	14
ORIGINAL					
PROCEEDINGS	316	192	174	180	197
TOTAL	3,518	3,151	3,409	3,245	3,098
		•	•	•	

NOTE: Totals include appeals reopened and remanded as well as original appeals This table does not include data for the U. S. Court of Appeals for the Federal Circuit. Administrative Agency cases previously reported as Imigration Service (INS) are shown under Board of Immigration Appeals (BIA) and US Tax Court is shown under IRS.

Source of Appeals in Civil and Criminal Cases from U.S. District Courts During the Twelve Month Period Ended December 31, 2010

		APPEALS FILED	,	APPEALS TERMINATED			
DISTRICT COURTS	TOTAL	CIVIL	CRIMINAL	TOTAL	CIVIL	CRIMINAL	
ILLINOIS NORTHERN	1,000	773	227	1,097	826	271	
ILLINOIS CENTRAL	321	241	80	346	274	72	
ILLINOIS SOUTHERN	261	182	79	256	181	75	
INDIANA NORTHERN	218	159	59	250	188	62	
INDIANA SOUTHERN	334	289	45	349	296	53	
WISCONSIN EASTERN	346	279	67	354	251	103	
WISCONSIN WESTERN	203	136	67	242	149	93	
TOTAL	2,683	2,059	624	2,894	2,165	729	

NOTE: Totals include appeals reopened and remanded as well as original appeals.

Table 5

Appeals Filed, Terminated and Pending from U.S. District Courts During the Twelve Month Period Ended December 31, 2010

	Fu	LINGS	TERMIN	NATIONS	PENDING		
		PERCENT		PERCENT		PERCENT	
NATURE OF PROCEEDINGS	NUMBER	OF TOTAL	NUMBER	OF TOTAL	NUMBER	OF TOTAL	
GRIMINAL	624	20.1	729	21.9	512	26.8	
U.S. PRISONER PETITIONS	417	13.5	460	13.8	164	8.6	
OTHER U.S. CIVIL	158	5.1	155	4.6	109	5.7	
PRIV. PRISONER PETITIONS	616	19.9	715	21.4	260	13.6	
OTHER PRIVATE CIVIL	868	28.0	835	25.0	700	36.6	
BANKRUPTCY	49	1.6	56	1.7	42	2.2	
ADMINISTRATIVE CASES	169	5.5	191	5.7	110	5.8	
ORIGINAL PROCEEDINGS	197	6.4	195	5.8	16	0.8	
TOTAL	3,098	100.0	3,336	100.0	1,913	100.0	

NOTE: Totals include appeals reopened and remanded as well as original appeals.

Table 6

Appeals Commenced, Terminated and Pending by Nature of Suit or Offense During the Twelve Month Period Ended December 31, 2010

TOTAL CRIMINAL CASES	NATURE OF SUIT OR OFFENSE	FILED	TERMINATED	PENDING
TOTAL DRIMINAL DABES	TOTAL CASES	2,683	2,894	1,745
Total Civil Cases			_,	
Total Civil Cases	TOTAL CRIMINAL CASES	624	729	512
U.S. Cabes	TOTAL DAMINAL DADIO			
U.S. Plaintiff	TOTAL CIVIL CASES	2,059	2,165	1,233
U.S. Plaintiff			, ,	•
NEGOTIABLE INSTRUMENTS  O	U.S. CASES	275	615	273
NEGOTIABLE INSTRUMENTS  O				
OTHER CONTRACT ACTIONS	U.S. PLAINTIFF	22	19	18
OTHER CONTRACT ACTIONS		<u>,,                                     </u>		
CONDEMNATION OF LAND	NEGOTIABLE INSTRUMENTS	0	0	0
OTHER REAL PROPERTY ACTIONS	OTHER CONTRACT ACTIONS	2	0	2
TORT ACTIONS	CONDEMNATION OF LAND	0	0	0
GIVIL RIGHTS:   EMPLOYMENT	OTHER REAL PROPERTY ACTIONS	1	2	1
EMPLOYMENT	TORT ACTIONS	0	0	1
OTHER CIVIL RIGHTS	CIVIL RIGHTS:			
FORFEITURE AND PENALTY  FAIR LABOR STANDARDS ACT  O O O O O O O O O O O O O O O O O O O	EMPLOYMENT	3	2	2
FAIR LABOR STANDARDS ACT	OTHER CIVIL RIGHTS	1	2	0
DTHER LABOR	FORFEITURE AND PENALTY	2	1	1
SECUR., COMMOD., & EXCHG.   3   3   3   1   1   1   1   1   1   1	FAIR LABOR STANDARDS ACT	0	0	0
TAX SUITS 1 1 1 1 1 1 1 1 1 1 1 1 1 1 1 1 1 1 1	OTHER LABOR	0	0	0
ALL OTHER	SECUR., COMMOD., & EXCHG.	3	3	4
U.S. DEFENDANT   553   596   25	TAX SUITS	1	1	0
CONTRACT ACTIONS   2	ALL OTHER	9	8	7
CONTRACT ACTIONS   2				
REAL PROPERTY ACTIONS	U.S. DEFENDANT	553	596	255
REAL PROPERTY ACTIONS				
TORT ACTIONS 10 8  CIVIL RIGHTS:  EMPLOYMENT 17 15  OTHER CIVIL RIGHTS 30 32 1  PRISONER PETITIONS:  MOTIONS TO VACATE SENTENCE 220 210 8  HABEAS CORPUS 64 63 2  HABEAS CORPUS - DEATH 0 0 0  PRISONER CIVIL RIGHTS 1 0 0  PRISON CONDITION 56 74 1  OTHER PRISONER PETITIONS 76 113 3  LABOR SUITS 2 2 2  SOCIAL SECURITY LAWS 48 48 48 3  TAX SUITS 4 4 4  ENVIRONMENTAL MATTERS 4 2  FREEDOM OF INFORMATION ACT 2 3	CONTRACT ACTIONS	2	2	1
CIVIL RIGHTS:  EMPLOYMENT 17 15  OTHER CIVIL RIGHTS 30 32 1  PRISONER PETITIONS:  MOTIONS TO VACATE SENTENCE 220 210 8  HABEAS CORPUS 64 63 2  HABEAS CORPUS - DEATH 0 0 0  PRISONER CIVIL RIGHTS 1 0 0  PRISON CONDITION 56 74 1  OTHER PRISONER PETITIONS 76 113 3  LABOR SUITS 2 2 2  SOCIAL SECURITY LAWS 48 48 48 3  TAX SUITS 4 4 4  ENVIRONMENTAL MATTERS 4 2  FREEDOM OF INFORMATION ACT 2 3	REAL PROPERTY ACTIONS	0	1	1
EMPLOYMENT       17       15         OTHER CIVIL RIGHTS       30       32       1         PRISONER PETITIONS:       MOTIONS TO VACATE SENTENCE       220       210       8         HABEAS CORPUS       64       63       2         HABEAS CORPUS - DEATH       0       0         PRISONER CIVIL RIGHTS       1       0         PRISON CONDITION       56       74       1         OTHER PRISONER PETITIONS       76       113       3         LABOR SUITS       2       2       2         SOCIAL SECURITY LAWS       48       48       3         TAX SUITS       4       4       4         ENVIRONMENTAL MATTERS       4       2       5         FREEDOM OF INFORMATION ACT       2       3	TORT ACTIONS	10	8	8
OTHER CIVIL RIGHTS         30         32         1           PRISONER PETITIONS:         MOTIONS TO VACATE SENTENCE         220         210         8           HABEAS CORPUS         64         63         2           HABEAS CORPUS - DEATH         0         0           PRISONER CIVIL RIGHTS         1         0           PRISON CONDITION         56         74         1           OTHER PRISONER PETITIONS         76         113         3           LABOR SUITS         2         2           SOCIAL SECURITY LAWS         48         48         3           TAX SUITS         4         4         4           ENVIRONMENTAL MATTERS         4         2         2           FREEDOM OF INFORMATION ACT         2         3         3	CIVIL RIGHTS:	•		
PRISONER PETITIONS:         220         210         8           MOTIONS TO VACATE SENTENCE         220         210         8           HABEAS CORPUS         64         63         2           HABEAS CORPUS - DEATH         0         0         0           PRISONER CIVIL RIGHTS         1         0         0           PRISON CONDITION         56         74         1           OTHER PRISONER PETITIONS         76         113         3           LABOR SUITS         2         2         2           SOCIAL SECURITY LAWS         48         48         3           TAX SUITS         4         4         4           ENVIRONMENTAL MATTERS         4         2           FREEDOM OF INFORMATION ACT         2         3	EMPLOYMENT	17	15	8
MOTIONS TO VACATE SENTENCE         220         210         8           HABEAS CORPUS         64         63         2           HABEAS CORPUS - DEATH         0         0         0           PRISONER CIVIL RIGHTS         1         0         0           PRISON CONDITION         56         74         1           OTHER PRISONER PETITIONS         76         113         3           LABOR SUITS         2         2           SOCIAL SECURITY LAWS         48         48         48           TAX SUITS         4         4         4           ENVIRONMENTAL MATTERS         4         2         2           FREEDOM OF INFORMATION ACT         2         3	OTHER CIVIL RIGHTS	30	32	13
HABEAS CORPUS	PRISONER PETITIONS:			
HABEAS CORPUS - DEATH	MOTIONS TO VACATE SENTENCE	220	210	83
PRISONER CIVIL RIGHTS         1         0           PRISON CONDITION         56         74         1           OTHER PRISONER PETITIONS         76         113         3           LABOR SUITS         2         2           SOCIAL SECURITY LAWS         48         48         3           TAX SUITS         4         4         4           ENVIRONMENTAL MATTERS         4         2         2           FREEDOM OF INFORMATION ACT         2         3         3	HABEAS CORPUS	64	63	26
PRISON CONDITION         56         74         1           OTHER PRISONER PETITIONS         76         113         3           LABOR SUITS         2         2           SOCIAL SECURITY LAWS         48         48         3           TAX SUITS         4         4         4           ENVIRONMENTAL MATTERS         4         2         2           FREEDOM OF INFORMATION ACT         2         3         3	HABEAS CORPUS - DEATH	0	0	0
OTHER PRISONER PETITIONS         76         113         3           LABOR SUITS         2         2           SOCIAL SECURITY LAWS         48         48         3           TAX SUITS         4         4         4           ENVIRONMENTAL MATTERS         4         2         2           FREEDOM OF INFORMATION ACT         2         3	PRISONER CIVIL RIGHTS	1	0	1
LABOR SUITS         2         2           SOCIAL SECURITY LAWS         48         48         3           TAX SUITS         4         4         4           ENVIRONMENTAL MATTERS         4         2         2           FREEDOM OF INFORMATION ACT         2         3	PRISON CONDITION			16
SOCIAL SECURITY LAWS	OTHER PRISONER PETITIONS		113	38
TAX SUITS         4         4           ENVIRONMENTAL MATTERS         4         2           FREEDOM OF INFORMATION ACT         2         3			_	2
ENVIRONMENTAL MATTERS 4 2 FREEDOM OF INFORMATION ACT 2 3				34
FREEDOM OF INFORMATION ACT 2 3		· · · · · · · · · · · · · · · · · · ·		4
			_	4
ALL OTHER   17   19   1				1
	ALL OTHER	17	19	15
PRIVATE CASES 1,484 1,550 96	PRIVATE CASES	1,484	1,550	960

Table 6

Appeals Commenced, Terminated and Pending by Nature of Suit or Offense During the Twelve Month Period Ended December 31, 2010 [continued]

NATURE OF SUIT OR OFFENSE			
	1 200	1.484	866
FEDERAL QUESTION	1,377	1,434	800
Manual Saura and	1 3	4	
MARINE CONTRACT	38	46	24
OTHER CONTRACT ACTIONS	4	46	22
EMPLOYERS LIABILITY ACT	2	2	1
MARINE INJURY	75	62	55
OTHER TORT ACTIONS ANTITRUST	3	2	5
CIVIL RIGHTS:	3		
EMPLOYMENT	139	130	122
	289	268	193
OTHER CIVIL RIGHTS PRISONER PETITIONS:	209	200	193
	255	299	118
HABEAS CORPUS	255	5	116
HABEAS CORPUS - DEATH PRISONER CIVIL RIGHTS	11	11	
	341	393	134
PRISON CONDITION	7	393	132
OTHER PRISONER PETITIONS	10	7	13
LABOR MGMT. RELATIONS ACT	78	59	81
OTHER LABOR	17	25	
COPYRIGHT, PATENT & TRADEMARK	8	23	22
SECUR., COMMOD., & EXCHG.	_		
CONST. OF STATE STATS.	6	7 94	79
ALL OTHER	89	94	75
DIVERSITY OF CITIZENSHIP	107	116	94
	1		
INSURANCE	22	54	20
OTHER CONTRACT ACTIONS	84	62	73
REAL PROPERTY ACTIONS	0	0	
PERSONAL INJURY - PROD.		_	_
LIABILITY	0		
OTHER PERSONAL INJURY	1	0	1
PERSONAL PROPERTY DAMAGE	0		
ALL OTHER		0	
	1		
GENERAL LOCAL JURISDICTION	0	0	
	T -		
CONTRACT ACTIONS	0		
REAL PROPERTY ACTIONS	0		
TORT ACTIONS	-		
PRISONER PETITIONS	_		
ALL OTHER		0	
		=	
TOTAL CRIMINAL CASES	624	729	512
	1		
VIOLENT OFFENSES	35	48	29
	T		
HOMICIDE	0	2	
ROBBERY	28	32	20
ASSAULT	2	3	
KIDNAPPING	1	3	
RACKETEERING - VIOLENT			
GRIME	4	7	
CARJACKING	0	0	C
TERRORISM	0	0	
OTHER VIOLENT OFFENSES	0	1	

COURT OF APPEALS FOR THE SEVENTH CIRCUIT TABLES

Table 6

Appeals Commenced, Terminated and Pending by Nature of Suit or Offense During the Twelve Month Period Ended December 31, 2010 [continued]

NATURE OF SUIT OR OFFENSE	FILED	TERMINATED	PENDING
PROPERTY OFFENSES	92	94	70
BURGLARY	0	0	0
LARCENT & THEFT, TOTAL	1	1	2
BANK	0	0	0
POSTAL	1	0	1
THEFT, U.S. PROPERTY	0	1	1
TRANSPORT, ETC. OF			
STOLEN PROPERTY	0	0	0
OTHER LARGENY AND			
THEFT OFFENSES	0	0	0
EMBEZZLEMENT	3	3	3
FRAUD, TOTAL	87	88	65
TAX	10	8	5
FINANCIAL INSTITUTIONS	12	10	5
SECURITIES AND EXCHANGE	1	0	1
MAIL	20	18	21
WIRE, RADIO OR TELEVISION	11	19	۵
SOCIAL SECURITY	2	0	4
CITIZENSHIP AND			
NATURALIZATION	0	0	0
PASSPORT	0	0	0
IDENTIFICATION			
DOCUMENTS & INFORMATION	4	7	1
FALSE CLAIMS AND			
SERVICES, GOV <sup>'</sup> T.	1	4	0
FALSE STATEMENTS	3	3	2
CONSPIRACY TO			
DEFRAUD THE U.S.	10	6	9
UNAUTHORIZED			
ACCESS DEVICES	5	3	4
HEALTH CARE	0	2	2
OTHER FRAUD OFFENSES	8	8	3
FORGERY AND COUNTERFEITING	1	2	0
OTHER PROPERTY OFFENSES	0	0	0
		<del></del>	
DRUG OFFENSES	301	345	240
MARIJUANA, TOTAL	10	8	14
SELL, DISTRIBUTE, OR DISPENSE	9	8	11
IMPORT / EXPORT	0	0	0
MANUFACTURE	1	0	3
Possession	0	0	0
ALL OTHER DRUGS, TOTAL	285	330	225
SELL, DISTRIBUTE, OR DISPENSE	280	322	221
IMPORT / EXPORT	0	4	0
MANUFACTURE	5	3	4
Possession	0	1	0
OTHER DRUG OFFENSES	6	7	1

Table 6

Appeals Commenced, Terminated and Pending by Nature of Suit or Offense During the Twelve Month Period Ended December 31, 2010 [continued]

NATURE OF SUIT OR OFFENSE	FILED	TERMINATED	PENDING
FIREARMS, EXPLOSIVES OFFENSES	92	117	65
FIREARMS, TOTAL	87	112	59
POSSESSION BY			
PROHIBITED PERSONS	60	76	40
FURTHERANCE OF VIOLENT /			
DRUG TRAFFICKING CRIMES	14	21	7
OTHER FIREARMS OFFENSES	13	15	12
EXPLOSIVES	5	5	6
	•		
SEX OFFENSES	45	43	46
SEXUAL ABUSE OF ADULTS	0	0	0
SEXUAL ABUSE OF MINORS	15	10	19
SEXUALLY EXPLICIT MATERIAL	20	22	19
OTHER SEX OFFENSES	10	11	8
JUSTICE SYSTEM OFFENSES	3	7	4
OBSTRUCTION OF JUSTICE	2	3	3
ESCAPE FROM CUSTODY	1	0	1
FAILURE TO APPEAR	0	0	0
OTHER JUSTICE SYSTEM			
OFFENSES		4	1
IMMIGRATION OFFENSES	22	28	21
ALIEN SMUGGLING	0	2	1
IMPROPER ENTRY BY ALIEN	0	0	0
IMPROPER REENTRY BY ALIEN	22	26	20
OTHER IMMIGRATION OFFENSES	0	0	0
GENERAL OFFENSES	17	26	30
MONEY LAUNDERING	11	14	19
RICO 1	3	2	10
EXTORTION AND THREATS	1	7	1
OTHER GENERAL OFFENSES	2	3	0
	- W		
REGULATORY OFFENSES	6	7	4
	-1	18	
TRAFFIC OFFENSES		0	
Unclassified Offenses	11	14	3

Beginning in 2005, categories for criminal offenses were modified. Therefore, offense data for 2005 and thereafter are not comparable to offense data for previous years.

<sup>&</sup>lt;sup>1</sup> RICO = Racketeer Influenced and Corrupt Organizations.

Table 7

Appeals Terminated on the Merits, by Circuit, During the Twelve Month Period Ended December 31, 2010

	TOTAL	PERCENT			TERMINATIO	ONS ON THE N	1ERITS		
NATURE	APPEALS	OF TOTAL		AFFIRMED /					PERCENT
OF PROCEEDING	TERMINATED 1	TERMINATIONS	TOTAL	ENFORCED 2	DISMISSED	REVERSED	REMANDED	OTHER	REVERSED 3
TOTALS	3,336	44.3	1,479	1,044	154	225	34	22	17.1
CRIMINAL	729	68.7	501	285	131	68	7	10	13.6
U. S. PRISONER PETITIONS	460	24.1	111	82	6	20	3	0	18
OTHER U. S. CIVIL	155	64.5	100	75	2	22	1	0	22
PRIV. PRISONER PETITIONS	715	16.8	120	90	2	25	2	1	20.8
OTHER PRIVATE CIVIL	835	41.6	347	274	6	60	4	з	17.3
BANKRUPTCY	56	33.9	19	13	2	4	0	0	21.1
ADMINISTRATIVE APPEALS	191	60.2	115	63	2	25	17	8	21.7
ORIGINAL PROCEEDINGS	195	85.1	166	162	3	1	0	0	0

<sup>&</sup>lt;sup>1</sup> Totals include appeals reopened and remanded as well as original appeals.

<sup>&</sup>lt;sup>2</sup> Affirmed includes merit terminations, affirmed in part and reversed in part.

<sup>&</sup>lt;sup>3</sup> Percent not shown where the total number of cases terminated on the merits is less than 10. No percentages of cases reversed have been computed for original proceedings because of their difference from appeals, nor have they been included in the percentage of total appeals reversed.

Appeals Terminated by Procedural Judgments During the Twelve Month Period Ended December 31, 2010

			PROCEDURAL TERMINATIONS										
			By Judges By S									BY STAFF	
								CERT.					
	APPEALS		CROSS-		JURIS.	FRAP		APPEAL-			FRAP		
NATURE OF PROCEEDING	TERMINATED	TOTAL	APPEALS	TOTAL	DEFECTS	42*	DEFAULT	ABILITY	OTHER	TOTAL	42*	DEFAULT	OTHER
TOTALS	3,336	1,691	12	596	130	17	51	278	120	1,083	476	595	12
CRIMINAL	729	165	0	50	26	3	1	0	20	115	102	12	1
U.S. PRISONER PETITIONS	460	340	0	163	27	0	6	114	16	177	43	134	0
OTHER U.S. CIVIL	155	51	0	10	8	0	1	0	1	41	18	23	0
PRIV. PRISONER PETITIONS	715	593	0	205	21	4	3	164	13	388	38	348	2
OTHER PRIVATE CIVIL	835	427	8	108	37	8	38	0	25	311	244	65	2
BANKRUPTCY	56	26	4	12	1	0	0	0	1.1	10	8	2	0
ADMINISTRATIVE APPEALS	191	60	0	26	10	2	2	0	12	34	23	11	0

Table 8

NOTE: Totals include appeals reopened and remanded as well as original appeals. Juris defects=jurisdictional defects; cert.appealability=certificate of appealability.

ORIGINAL PROCEEDINGS

<sup>\*</sup> Voluntary dismissal under Rule 42(b), Federal Rules of Appellate Procedure.

Table 9

Median Time Intervals\* in Cases Terminated after Hearing or Submission by Circuit During the Twelve Month Period Ended December 31, 2010

	ALL A	PPEALS	PRISONE	R PETITIONS	Отне	R CIVIL	CRIN	IINAL	ADMIN.	AGENCY	BANK	RUPTCY
TOTAL CASES	22,047	1,179	4,464	231	7,691	447	9,892	501	5,252	115	318	19
AVERAGE	NAT.	7TH CIR.	NAT.	7TH CIR.	NAT.	7TH CIR.	NAT.	7TH CIR.	NAT.	7TH CIR.	NAT.	7TH CIR.
FROM FILING OF												
NOTICE OF APPEAL												
TO FILING LAST BRIEF	5.7	5.8	6.8	6.6	5.2	4.9	6.0	6.4	7.7	5.7	5.5	3.8
FROM FILING LAST BRIEF												
TO HEARING OR SUBMISSION	4.3	2.1	6.0	2.1	4.6	2.1	3.7	2.1	8.1	2.0	5.0	2.0
FROM HEARING												
TO FINAL DISPOSITION	2.2	3.3	2.1	3.7	2.5	3.9	1.8	2.8	1.6	3.0	3.0	5.0
FROM SUBMISSION												
TO FINAL DISPOSITION	0.7	0.2	0.6	0.3	0.8	0.2	0.7	0.1	0.6	0.3	0.9	6.4
FROM FILING OF												
NOTICE OF APPEAL												
TO FINAL DISPOSITION	11.7	10.6	10.9	9.2	12.1	10.6	11.6	11.1	16.8	9.7	13.6	11.2
FROM FILING IN LOWER COURT												
TO FINAL DISPOSITION												
IN APPELLATE COURT	30.5	31.3	30.0	32.9	31.1	33.7	30.0	28.3	0.0	0.0	23.3	23.7

<sup>\*</sup> All time intervals are reported in months.

Table 10

## Certiorari Data During the Twelve Month Period Ended December 31, 2010

	u.s.	PRIVATE			ADMINISTRATIVE	
	CIVIL	CIVIL	CRIMINAL	PRISONER	APPEALS	TOTAL
PETITIONS PENDING						
01/01/10	6	24	39	24	7	100
PETITIONS FILED						
01/01/10 to 12/31/10	13	76	121	149	13	372
PETITIONS GRANTED						
01/01/100 12/31/10	0	4	6	1	9	20
PETITIONS DENIED						
01/01/10 to 12/31/10	16	69	118	143	7	353
PETITIONS DISMISSED						
01/01/10 to 12/31/10	1	1	0	2	1	5
PETITIONS PENDING						
12/31/10	2	26	36	27	з	94

<u>s</u>			
ABLE			
<u> </u>			
SEVENTH CIRCUIT TABLES			
I I			
Д >			
<b>М</b>			
A THE			
7 G R			
APPEALS			
4			
GOURT OF			
0			

## U.S. COURT OF APPEALS COMPARISON TABLES

## U.S.C.A. Table 1

Type of Opinion or Order Filed in Cases Terminated on the Merits after Oral Hearing or Submission on Briefs During the Twelve Month Period Ended December 31, 2010

					WRITTEN,	REASONED	WRITTEN,	Unsigned	
			WRITTEN	& SIGNED	& UN	SIGNED *	WITHOUT	COMMENT	PERCENT
CIRCUIT	TOTAL	ORAL	PUBLISHED	UNPUBLISHED	PUBLISHED	UNPUBLISHED	PUBLISHED	UNPUBLISHED	UNPUBLISHED
D.C.	563	0	181	0	9	373	0		66.3
FIRST	924	0	294	14	19	595	1	1	66.0
SECOND	3,170	0	299	2,811	58	2	0	0	88.7
THIRD	2,437	0	235	1,141	4	932	2	123	90.1
FOURTH	2,818	0	183	381	12	2,242	0	0	93.1
FIFTH	3,786	0	416	58	56	3,242	1	13	87.5
SIXTH	2,213	0	367	707	7	1,129	1	2	83.1
SEVENTH	1,479	0	589	0	24	830	7	29	58.1
EIGHTH	2,715	0	607	8	45	774	0	741	70.0
NINTH	6,571	0	687	4	42	4,952	132	754	86.9
TENTH	1,284	0	279	904	2	99	0	0	78.1
ELEVENTH	3092	0	238	43	82	2,511	0	218	89.7
TOTAL	30,512	0	4,375	6,071	360	17,681	144	1,881	84.0

<sup>\*</sup> Includes only opinions and orders which expound the law as applied to the facts of the case and detail the judicial reasons upon which the judgment is based.

U.S.C.A. Table 2

Appeals Terminated on the Merits after Oral Hearing or	<b>Submission on Briefs During the Twelve Month Period</b>
Ended December 31, 2010	

			AFTER ORAL	HEADING		AFT	ER SUBMISSIO	N ON ROLE	-e
	<u> </u>		PERCENT	ITEARING		AFI	PERCENT	IN DIN BRIE	-
CIRCUIT	TOTAL	TOTAL	OF TOTAL	EN BANC	PANEL	TOTAL	OF TOTAL	EN BANC	PANEL
D.C.	563	223	39.6	2	221	340	60.4	0	340
5.5.	300	220	23.0		221	040			545
FIRST	924	264	28.6	1	263	660	71.4	0	660
FIRST	924	204	28.0	' '	203	000	71.4		880
Scools	3,170	1,068	33.7	0	1,068	2,102	66.3	0	2,102
SECOND	3,170	1,000	33.7		1,000	2,102	00.3		2,102
T	0.435	386	12.4	2	204			,	8 1 1 6
THIRD	2,437	326	13.4	2	324	2,111	86.6	1	2,110
						- 4-4			- 4
FOURTH	2,818	367	13.0		367	2,451	87.0	0	2,451
FIFTH	3,786	929	24.5	4	925	2,857	75.5	0	2,857
S.W.T.L	0.010	731	33.0	2	729	1 455	67.0	_	1 400
SIXTH	2,213	731	33.0	2	729	1,482	67.0		1,482
S-1/	1 450	711	48.1	_	706	768	51.9	2	766
SEVENTH	1,479	711	48.1	5	706	768	51.9		766
	0.155	544	25.0		5.45	1.601	===	-	1.681
EIGHTH	2,175	544	25.0	1	543	1,631	75.0	0	1,631
N1.5	6,571	1,912	29.1	16	1,896	4,659	70.9	2	4,657
NINTH	6,571	1,912	29.1	10	1,696	4,659	70.9		4,657
	1.054	255	29.4	2	256	956	75.6	0	056
TENTH	1,284	378	29.4		376	906	70.6	ן ט	906
EL EVENT!	3,092	501	16.2	3	498	2,591	83.8	0	2,591
ELEVENTH	3,092	501	10.2	اد	470	2,391			2,391
TOTAL	30,512	7,954	26.1	38	7,916	22,558	73.9	5	22,553

Appeals Commenced, Terminated and Pending by Circuit for the Twelve Month Periods Ended December 31, 2009 and 2010

U.S.C.A. Table 3

		FILED			TERMINATED			PENDING	
			PERCENT			PERCENT			PERCENT
CIRCUIT	2009	2010	CHANGE 1	2009	2010	CHANGE 1	2009 <sup>2</sup>	2010	CHANGE 1
D.C.	1,128	1,176	4.3	1,286	1,271	-1.2	1,382	1,287	-6.9
<b>_</b>									
FIRST	1,739	1,530	-12.0	1,801	1,600	-11.2	1,376	1,306	-5.1
SECOND	5,531	5,459	-1.3	6,897	5,761	-16.5	4,684	4,382	-6.4
THIRD	3,823	3,885	1.6	4,197	4,252	1.3	3,261	2,894	-11.3
FOURTH	5,157	4,784	-7.2	5,340	4,757	-10.9	3,077	3,104	0.9
FIFTH	7,247	7,512	3.7	7,613	7,529	-1.1	4,706	4,689	-0.4
SIXTH	4,810	4,983	3.6	4,753	4,324	-9.0	4,650	5,309	14.2
SEVENTH	3,245	3,098	-4.5	3,468	3,336	-3.8	2,151	1,913	-11.1
ЕІВНТН	3,024	2,900	-4.1	3,285	3,281	-0.1	1,796	1,415	-21.2
NINTH	12,223	11,999	-1.8	12,916	13,471	4.3	16,976	14,504	-9.2
TENTH	2,347	2,225	-5.2	2,431	2,375	-2.3	1,491	1,341	-10.1
ELEVENTH	6,864	6,296	-8.3	7,037	6,362	-9.6	3,631	3,565	-1.8
TOTAL	57,138	55,847	-2.3	61,024	58,319	-4.4	48,181	45,709	-5.1

 $<sup>^{\</sup>rm 1}$  Percent change not computed when fewer than ten cases reported for the previous period.

<sup>&</sup>lt;sup>2</sup> Revised.

Length of Time Appeals Pending, in Months, by Circuit as of December 31, 2010

CIRCUIT	TOTAL PENDING	O - 3 Months	4 - 6 Months	7 - 9 Months	10 - 12 Months	OVER 12 Months
D.G.	1,287	278	261	169	99	480
FIRST	1,306	329	257	220	143	357
SECOND	4,382	1,272	979	809	515	807
THIRD	2,894	789	655	443	276	731
FOURTH	3,104	951	754	515	346	538
FIFTH	4,689	1,653	1,233	870	414	519
SIXTH	5,309	1,110	954	896	652	1,697
SEVENTH	1,913	619	394	299	187	414
Еівнтн	1,415	595	326	224	132	138
NINTH	14,504	2,729	2,064	1,895	1,513	6,303
TENTH	1,341	461	343	219	110	208
ELEVENTH	3,565	1,310	897	559	308	491
TOTAL	45,709	12,096	9,117	7,118	4,695	12,683

U.S.C.A. Table 4

U.S.C.A. Table 5

Appeals Disposed of after Oral Hearing During the Twelve Month Periods Ended December 31, 2006 Through 2010

						PERCENT CHANGE
CIRCUIT	2006	2007	2008	2009	2010	2009-2010
D.C.	289	280	260	267	223	-16.5
_						
FIRST	350	334	340	314	264	-15.9
SECOND	1,126	947	1,127	1,345	1,068	-20.6
THIRD	402	378	378	372	326	-12.4
FOURTH	373	376	377	366	367	0.3
FIFTH	839	1,042	1,024	1,005	929	-7.6
SIXTH	1,035	1,070	896	828	731	-11.7
	Г					
SEVENTH	839	746	813	762	711	-6.7
	Γ					
EIGHTH	713	551	578	549	544	-0.9
_	Г					
NINTH	1,774	1,933	1,926	1,912	1,912	0
_	Г					
TENTH	467	490	476	499	378	-24.2
	<u>r                                      </u>					
ELEVENTH	633	588	607	478	501	4.8
TOTAL	8,840	8,735	8,802	8,697	7,954	-8.5

## U.S.C.A. Table 6

Total Case Participation in Cases Terminated on the Merits after Oral Hearing or Submission During the Twelve Month Period Ended December 31, 2010

				C	ASE PARTICIPA	TION BY		
		RESIDEN	T ACTIVE	RESIDEN	T SENIOR	Visi <sup>-</sup>	TING	SENIOR AND
		CIRCUIT	Judges	CIRCUIT	JUDGES	Juc	GES	VISITING JUDGES
CIRCUIT	TOTAL	Number	PERCENT*	NUMBER	PERCENT*	NUMBER	PERCENT*	PERCENT*
D.C.	1,701	1,557	91.5	144	8.5	0	0.0	8.5
FIRST	2,776	2,437	87.8	254	9.1	85	3.1	12.2
SECOND	9,500	5,218	54.9	3,429	36.1	853	9.0	45.1
THIRD	7,344	5,543	75.5	1,477	20.1	324	4.4	24.5
FOURTH	8,448	7,612	90.1	659	7.8	177	2.1	9.9
FIFTH	11,400	10,003	87.7	1,307	11.5	90	0.8	12.3
SIXTH	6,661	4,341	65.2	1,622	24.4	698	10.5	34.8
SEVENTH	4,480	3,217	71.8	1,166	26.0	97	2.2	28.2
ЕІВНТН	6,534	5,534	84.7	886	13.6	114	1.7	15.3
NINTH	20,128	13,051	64.8	5,883	29.2	1194	5.9	35.2
TENTH	3,872	2,731	70.5	1,060	27.4	81	2.1	29.5
ELEVENTH	9,303	7,617	81.9	1,376	14.8	310	3.3	18.1
TOTAL	92,147	68,861	74.7	19,263	20.9	4,023	4.4	25.3

<sup>\*</sup> NOTE: Due to rounding, percents may not add up to 100.

This table does not include data for the U.S. Court of Appeals for the Federal Circuit.


Administrative Agency, Bankruptcy and Original Proceedings Commenced for the Twelve Month Period Ended December 31, 2010

U.S.C.A. Table 7

SOURCE TOTAL ADMINISTRATIVE AGENCY  AGRI BIA BPA BRB DEA DHS DOD DOE DOI	7,787  5 6,649 20 56 4 33	18T 173	1,392 0	3RD 475	4TH 254	5TH 537	6TH	7TH	8ТН	9TH	1 OTH	1 1TH	D.C.
AGENCY  AGRI BIA BPA BRB DEA DHS DOD DOE DDI	5 6,649 20 56 4	0 154			254	537					ĺ	İ	
AGRI BIA BPA BRB DEA DHS DOD DOE DDI	5 6,649 20 56 4	0 154			254	537	!						
BIA BPA BRB DEA DHS DDD DDE DDI	6,649 20 56 4	154		0			400	169	118	3,282	101	470	416
BIA BPA BRB DEA DHS DDD DDE DDI	6,649 20 56 4	154											
BPA BRB DEA DHS DOD DOE DOI	20 56 4	0	1,327		0	1	2	0	1	0	1	0	
BRB DEA DHS DOD DOE DOI	56 4			404	198	405	336	114	92	3,125	76	417	1
DEA DHS DOD DOE DOI	4	[D1]	0		0	0			0	20	0		
DHS DOD DOE DOI			0	9	16	12	5	2	0	7	2	3	
DOD DOE DOI	221	0	0	0	0	1	0		0	2	1	0	0
DDE DDI		0	0	0	5	2	0	0	2	0	0	2	22
DOI	1	0	0	0	0	0	0	0	0	0	0	1	0
	15	0	0	0	2	0	0	0	0	6	0	0	7
	47	0	0	0	0	43	0	0		3	0	0	1
DOJ	10	0	5	0	1	3	0	0	0	0	0	1	0
EDUC	1	0	0	0	0	1	0	0	0	0	0	0	0
EEOC	1	0	0	0	0	0	0	0	0	0	0	0	1
EPA	201	1	1	0	0	13	2	6	1	9	2	4	162
FAA	16	1	0	2	0	2	1	0	0	2	0	3	5
FCC	32	0	0	0	0	3	0	0	0	4	3	0	22
FDIC	1	0	0	0	0	0	0	1	0	0	0	0	0
FERC	64	1	0	1	0	4	0	2	0	11	0	0	45
FLRA	12	0	0	0	1	0	0	0	0	2	0	0	9
FMCS	2	0	0	0	0	0	0	1	0	0	0	0	1
FRA	3	0	0	0	0	1	0	0	0	0	0	0	2
FTC	1	0	0	0	0	0	0	0	0	0	0	0	1
HHS	9	0	0	0	0	3	2	0	2	1	0	1	0
HUD	1	0	0	0	0	0	0	0	0	0	1	0	0
IBLM	5	0	0	0	0	0	0	0	0	9	0	0	0
IRS	181	7	14	19	17	25	16	6	7	44	6	1 1	9
LABR	17	0	3	1	0	2	2	1	2	3	0	3	0
LOC	4	0	0	0	0	0	0	0	0	0	0	0	4
MSHR	4	0	0	1	1	0	0	0	0	0	0	0	2
NCUA	1	0	0	0	0	0	0	0	0	1	0	0	0
NLRB	302	8	34	33	1 1	14	30	35	6	28	6	17	80
NRC	5	0	0	0	1	0	0	0	0	0	0	0	4
OCBD	1	0	0	0	0	0	0	1	0	0	0	0	0
OSHA	4	0	0	1	0	0	0	0	0	0	1	0	2
OSHC	18	1	1	3	0	2	2	0	3	0	2	2	2
OWCP	7	0	0	0	0	0	2	0	0	5	0	0	0
PRC	6	0	0	0	0	0	0	0	0	0	0	0	6
RRRB	1	0	0	0	0	0	0	0	1	0	0	0	0
SEC	21	0	5	1	0	0	0	0	0	0	0	3	12
SSA	1	0	0	0	0	0	0		0	1	0	0	0
STB	10	0	1	0	0	0	0	0	1	0	0	0	8
TRAN	13	0	1	0	1	0	0	0	0	3	0	2	6
TREA	1		0		0			_					1
VET	1				0			_					1
BANKRUPTCY	677	39	100	45	43	70	44	49	21	154	36	74	
ORIGINAL PROCEEDINGS	3,830	59	246	284	332	558	405	197	270	745	121	508	105

Note: Administrative Agency cases previously reported under the Immigration and Naturalization Service (INS) are now reported under the Board of Immigration Appeal (BIA).

# SEVENTH CIRCUIT DISTRICT COURTS CIVIL TABLES



Civil Table 1

Civil Cases Commenced, Terminated and Pending, in the District Courts, During the Twelve Month Periods Ended December 31, 2009 and 2010

		FILED		Т	ERMINATED			PENDING	
	PERIOD	PERIOD		PERIOD PERIOD			PERIOD	PERIOD	
	ENDED	ENDED		ENDED	ENDED		ENDED	ENDED	
	DEC. 31,	DEC. 31,	PERCENT	DEC. 31,	DEC. 31,	PERCENT	DEC. 31,	DEC. 31,	PERCENT
	2009	2010	CHANGE 1	2009	2010	CHANGE 1	2009	2010	CHANGE
TOTAL	17,191	21,837	27.0	16,114	16,466	2.2	16,040	21,411	33.5
ILLINOIS NORTHERN	8,456	8,918	5.5	7,834	8,216	4.9	8,218	8,920	8.5
ILLINOIS CENTRAL	1,208	1,150	-4.8	1,124	1,233	9.7	1,219	1,136	-6.8
ILLINOIS SOUTHERN	1,509	5,512	265.3	1,109	1,210	9.1	1,411	5,713	304.9
INDIANA NORTHERN	1,518	1,661	9.4	1,470	1,483	0.9	1,526	1,704	11.7
INDIANA SOUTHERN	2,421	2,508	3.6	2,616	2,343	-10.4	2,054	2,219	8.0
WISCONSIN EASTERN	1,254	1,231	-1.8	1,191	1,265	6.2	1,193	1,159	-2.8
WISCONSIN WESTERN	825	857	3.9	770	716	-7.0	419	560	33.7

Civil Cases Commenced by Nature of Suit and District During the Twelve Month Period Ended December 31, 2010

Civil Table 2

		ILLINOIS		Indiana		Wisconsin		TOTAL	
	ND CD SD		SD	ND	SD	ED	WD		
TOTAL CIVIL CASES	8,918	1,150	5,512	1,661	2,508	1,231	857	21,837	
UNITED STATES CASES									
TOTAL U.S. CASES	909	189	221	281	353	224	186	2,363	
CONTRACT	119	12	8	13	22	8	8	190	
REAL PROPERTY	15	22	35	61	45	6	15	199	
TORT ACTIONS	67	5	11	9	15	2	4	113	
CIVIL RIGHTS	54	5	4	12	9	11	9	104	
FORFEITURES AND PENALTIES	25	11	16	28	20	19	16	135	
LABOR SUITS	16	2	0	5	5	2	3	33	
SOCIAL SECURITY	240	58	40	94	148	103	33	716	
ALL OTHERS	218	20	14	9	17	23	22	323	
PRISONER PETITIONS									
MOTION TO VACATE SENTENCE	115	46	48	50	60	47	42	408	
HABEAS CORPUS	13	6	41	0	5	3	32	100	
DEATH PENALTY	0	0	0	0	0	0	0	0	
CIVIL RIGHTS	11	0	0	0	0	0	2	13	
PRISON COND.	11	2	3	0	5	0	0	21	
MANDAMUS & OTHER	5	0	1	0	2	0	0	8	
PRIVATE CASES									
TOTAL PRIVATE CASES	8,009	961	5,291	1,380	2,155	1,007	671	19,474	
CONTRACT	1,016	73	72	159	217	120	79	1,736	
REAL PROPERTY	352	20	16	8	26	6	12	440	
FELA	7	1	9	4	3	1	0	25	
MARINE PERSONAL INJURY	4	1	6	1	1	1	0	14	
MOTOR VEHICLE PERSONAL INJURY	52	8	27	42	53	5	7	194	
OTHER PERSONAL INJURY	375	30	4,553	124	154	32	20	5,288	
OTHER TORT ACTION	180	12	16	15	24	19	6	272	
CIVIL RIGHTS	1,643	212	109	383	607	216	123	3,293	
COPYRIGHT / PATENT TRADEMARK	462	22	24	42	78	46	61	735	
LABOR SUITS	1,570	72	81	133	231	102	70	2,259	
ALL OTHER	1,301	76	64	105	233	184	97	2,060	
PRISONER PETITIONS									
HABEAS CORPUS	222	69	58	154	291	133	42	969	
DEATH PENALTY	0	0	0	0	2	0	0	2	
CIVIL RIGHTS & PRISON COND.	821	364	251	208	235	142	152	2,173	
MANDAMUS & OTHER	4	1	5	2	0	0	2	14	

Civil Cases Terminated, by District and Action Taken, During the Twelve Month Period Ended December 31, 2010

				COURT ACTION							
				WITH	IOUT TRIAL	DURING OR AFTER TRIAL					
		No			DURING OR				PERCENT		
		COURT		BEFORE	AFTER		Non		REACHING		
DISTRICT	TOTAL	ACTION	TOTAL	PRETRIAL	PRETRIAL	TOTAL	JURY	JURY	TRIAL		
ILLINOIS NORTHERN	8,215	2,292	5,923	5,141	667	115	29	86	1.4		
ILLINOIS CENTRAL	1,232	506	726	694	6	26	2	24	2.1		
ILLINOIS SOUTHERN	1,210	412	798	759	17	22	8	14	1.8		
INDIANA NORTHERN	1,483	362	1,121	665	437	19	4	15	1.3		
INDIANA SOUTHERN	2,339	724	1,615	1,093	502	20	6	14	0.9		
WISCONSIN EASTERN	1,262	218	1,044	943	80	21	8	13	1.7		
WISCONSIN WESTERN	716	151	656	300	247	18	2	16	2.5		
TOTAL	16,457	4,665	11,792	9,595	1,956	241	59	182	1.5		

Civil Table 3

NOTE: Excludes land condemnation cases.

## Civil Table 4

Median Time Intervals from Filing to Disposition of Civil Cases Terminated, by District and Method of Disposition During the Twelve Month Period Ended December 31, 2010

	TOTAL CASES		No Court		COURT ACTION						
			ACTION		BEFORE PRETRIAL		DURING OR AI	TER PRETRIAL	TRIAL		
	NUMBER		Number		NUMBER		NUMBER		NUMBER		
	OF		OF		OF		OF		OF		
DISTRICT	CASES	MEDIAN*	CASES	MEDIAN*	CASES	MEDIAN*	CASES	MEDIAN*	CASES	MEDIAN*	
ILLINOIS NORTHERN	7,027	6.2	2,078	4.7	4,222	5.9	617	11.7	110	23.2	
ILLINOIS CENTRAL	708	10.9	294	8.8	392	12.7	4	0	18	24.4	
ILLINOIS SOUTHERN	857	7.4	344	4.6	489	9.4	10	24	14	31.4	
INDIANA NORTHERN	1,113	10.2	289	4.1	379	8.6	427	15	18	28.5	
INDIANA SOUTHERN	1,772	9.7	497	5.2	757	9.5	498	12.5	20	31	
WISCONSIN EASTERN	931	8.6	198	5.5	637	8.0	80	21.8	16	31.3	
WISCONSIN WESTERN	462	5.1	111	2.3	153	3.7	185	9.5	13	14.1	
TOTAL	12,870	7.4	3,811	4.8	7,029	7.1	1,821	12.8	209	23.9	


<sup>\*</sup>Median time intervals computed only if ten or more cases.

Excludes: land condemnation cases, prisoner petitions, deportation reviews, recovery of overpayments and enforcement of judgments.


**Civil Table 5** 

Civil Cases Pending, by District and Length of Time Pending, as of December 31, 2010

	TOTAL	LESS THAN	1 то 2	2 то 3	THREE YEA	RS & OVER
DISTRICT		1 YEAR	YEARS	YEARS	Number	PERCENT *
ILLINOIS NORTHERN	8,920	5,129	1,778	765	1,248	14.0
ILLINOIS CENTRAL	1,136	678	297	107	54	4.8
ILLINOIS SOUTHERN	5,713	4,989	593	69	62	1.1
INDIANA NORTHERN	1,704	1,052	388	127	137	8.0
INDIANA SOUTHERN	2,219	1,585	418	114	102	4.6
WISCONSIN EASTERN	1,159	741	268	101	49	4.2
WISCONSIN WESTERN	560	501	49		2	.4
TOTAL						
LIBIAL	21,411	14,675	3,791	1,291	1,654	7.7



SEVENTH CIRCUIT
DISTRICT COURTS
CRIMINAL TABLES



Criminal Cases Commenced, Terminated and Pending During the Twelve Month Periods Ended December 31, 2009 and 2010

	FILED				TERMINATED		PENDING		
			PERCENT			PERCENT			PERCENT
DISTRICT	2009	2010	CHANGE *	2009	2010	CHANGE *	2009 1	2010	CHANGE *
ILLINOIS NORTHERN	586	725	23.7	562	582	3.6	1,321	1,464	10.8
ILLINDIS CENTRAL	404	431	6.7	396	391	-1.3	377	417	10.6
ILLINOIS SOUTHERN	260	280	7.7	254	269	5.9	221	232	5.0
INDIANA NORTHERN	470	431	-8.3	417	450	7.9	455	436	-4.2
INDIANA SOUTHERN	187	228	21.9	186	217	16.7	183	194	6.0
WISCONSIN EASTERN	310	288	-7.1	284	274	-3.5	415	429	3.4
Wisconsin Western	153	188	22.9	167	183	9.6	192	197	2.6
TOTAL	2,370	2,571	8.5	2,266	2,366	4.4	3,164		6.5

<sup>\*</sup> Percent change not computed when fewer than ten cases reported for the previous period.

<sup>&</sup>lt;sup>1</sup> Revised.

Criminal Cases Commenced, Terminated and Pending During the Twelve Month Period Ended December 31, 2010

		PENDING JAN.	01, 201	0		COMMENCED					
			CLASS A		TOTAL			CLASS A			
			MISDE-		Сом-			MISDE-		RE-	TRANS-
DISTRICT	TOTAL 1	FELONY	MEANOR	OTHER <sup>2</sup>	MENCED	TOTAL	FELONY	MEANOR	OTHER <sup>2</sup>	OPEN <sup>3</sup>	FERS
ILLINOIS NORTHERN	1,321	1,299	21	1	725	721	688	33	0	1	3
ILLINOIS CENTRAL	377	336	41	0	431	430	349	80	1	1	0
ILLINOIS SOUTHERN	221	214	7	0	280	272	263	9	0	7	1
INDIANA NORTHERN	455	446	7	2	431	429	415	14	0	1	1
INDIANA SOUTHERN	183	175	3	5	228	220	216	4	0	1	7
WISCONSIN EASTERN	415	406	7	2	288	270	265	5	0	15	3
Wisconsin Western	192	189	3	0	188	185	179	6	0	1	2
TOTAL	3,164	3,065	89	10	2,571	2,527	2,375	151	1	27	17

			TERM	IINATED				PENDING DE	c. 31, 20	10	
	TOTAL			CLASS A						CLASS A	
	TERMI-			MISDE-		RE-	TRANS-			MISDE-	
DISTRICT	NATED	TOTAL	FELONY	MEANOR	OTHER <sup>2</sup>	OPEN <sup>3</sup>	FERS	TOTAL 1	FELONY	MEANOR	OTHER <sup>2</sup>
ILLINOIS NORTHERN	582	578	547	30	1	1	3	1,464	1,433	31	0
ILLINOIS CENTRAL	391	388	339	48	1	0	3	417	345	72	0
ILLINOIS SOUTHERN	269	262	252	10	0	6	1	232	225	7	0
INDIANA NORTHERN	450	449	432	15	2	0	1	436	429	6	1
INDIANA SOUTHERN	217	215	205	6	4	0	2	194	191	2	1
WISCONSIN EASTERN	274	271	259	11	1	2	1	429	422	6	1
WISCONSIN WESTERN	183	182	175	4	3	0	1	197	192	5	0
TOTAL	2,366	2,345	2,209	124	12	9	12	3,369	3,237	129	3

<sup>1.</sup> Revised.

NOTE: Pending totals exclude each case in which the defendant was a fugitive since before Oct. 1, 2007. However, no case with multiple defendants has been excluded unless all defendants in the case were fugitives since before Oct. 1, 2007. This table includes all felony and class A misdemeanor cases, but includes only those petty offense cases that have been assigned to district judges.

<sup>&</sup>lt;sup>2.</sup> Primarily petty offenses assigned to district judges.

<sup>&</sup>lt;sup>3.</sup> Includes appeals from magistrate judges, reopens and remands.

Criminal Cases Commenced, by Major Offense and District, During the Twelve Month Period Ended December 31, 2010

			VIOLENT	OFFENSES			PROPERTY	OFFENSES		
						BURGLARY			FORGERY &	
						LARGENY,	EMBEZZLE-		COUNTER-	
DISTRICT	TOTAL	HOMICIDE	ROBBERY	ASSAULT	OTHER	AND THEFT	MENT	FRAUD	FEITING	OTHER
TOTAL	2,554	3	75	23	19	105	39	417	44	3
ILLINOIS NORTHERN	722	2	40	2	10	49	14	170	10	0
ILLINOIS CENTRAL	431	0	6	0	2	3	4	31	9	0
ILLINOIS SOUTHERN	279	0	2	3	3	2	2	56	8	1
INDIANA NORTHERN	430	0	1 1	3	2	28	4	61	5	0
INDIANA SOUTHERN	221	0	2	3	1	6	5	40	2	1
WISCONSIN EASTERN	285	1	9	7	1	11	2	34	5	0
WISCONSIN WESTERN	186	0	5	5	0	6	8	25	5	1

			FIREARMS &		JUSTICE					
	DRUG		EXPLOSIVES	SEX	SYSTEM	IMMIGRATION		GENERAL	REGULATORY	TRAFFIC
	OFFE	NSES	OFFENSES	OFFENSES	OFFENSES	OFFE	<b>VSES</b>	OFFENSES	OFFENSES	OFFENSES
		ALL OTHER				IMPROPER				
		OTHER				REENTRY				
DISTRICT	MARIJUANA	DRUGS				BY ALIEN	OTHER			
TOTAL	74	620	517	158	27	236	34	31	63	66
ILLINOIS NORTHERN	3	159	76	20	10	122	4	11	20	0
ILLINDIS CENTRAL	9	102	82	47	3	24	23	12	9	65
ILLINOIS SOUTHERN	9	68	78	25	4	5	4	2	7	0
INDIANA NORTHERN	33	96	143	20	3	11	0	2	8	0
INDIANA SOUTHERN	7	62	33	20	3	26	2	2	5	1
WISCONSIN EASTERN	3	78	82	20	2	18	1	2	9	0
WISCONSIN WESTERN	10	55	23	6	2	30	0	0	5	0

NOTE: This table includes all felony and class A misdemeanor cases, but includes only those petty offense cases that have been assigned to district judges.

Median Time Intervals from Filing to Disposition of Criminal Defendants, by District, During the Twelve Month Period Ended December 31, 2010

	То	ITAL	DISM	ISSED	PLEA OI	F GUILTY	Cour	T TRIAL	JURY	TRIAL
		MEDIAN *		MEDIAN *		MEDIAN *		MEDIAN *		MEDIAN *
DISTRICT	NUMBER	Months	NUMBER	Months	NUMBER	Months	NUMBER	Months	NUMBER	Months
ILLINOIS NORTHERN	876	14.7	11	26.4	802	13.8	2	0	61	25.7
ILLINOIS CENTRAL	431	8.8	26	9.3	387	8.8	1	0	17	13.1
ILLINOIS SOUTHERN	377	8.5	10	19.3	360	8.3	1	0	6	0
INDIANA NORTHERN	540	8.1	58	12.0	460	7.4	0	0	22	22.0
INDIANA SOUTHERN	326	9.1	9	0	306	9.0	0	0	11	23.2
WISCONSIN EASTERN	486	11.3	27	20.4	443	11.1	2	0	14	15.0
WISCONSIN WESTERN	230	5.9	7	0	218	5.9	1	0	4	0
TOTAL	3,266	9.7	148	13.0	2,976	9.3	7	0	135	20.7

<sup>\*</sup> Medians are computed only for ten or more defendants.

NOTE: This table includes defendants in all felony and class A misdemeanor cases, but includes only those petty offense defendants whose cases have been assigned to district judges. Median time interval computed from the date case was filed to the date the defendant was either found not guilty or was sentenced.

# SEVENTH CIRCUIT DISTRICT COURTS COMBINED CIVIL & CRIMINAL TABLES

S III			
AB LE			
ļ Ļ			
<u>∢</u> Z			
$\frac{\Sigma}{\alpha}$			
വ ഷ			
<u> </u>			
<u>.</u>			
О Ш <b>Z</b>			
Ξ			
SEVENTH GIRGUIT DISTRICT COURTS COMBINED CIVIL & CRIMINAL TABLES			
S F			
٥			
<u> </u>			
<u>e</u>			
<u>-</u>			
R מר			
ō			
Ė Z			
Б > П			
ហ			

#### Civil / Criminal Table 1

Weighted and Unweighted Filings per Authorized Judgeship During the Twelve Month Period Ended December 31, 2010

		WEIGI	HTED FILING	s Per Judgesi	Unweighted Filings Per Judgeship				
				SUPERVISED				SUPERVISED	
				RELEASE				RELEASE	
DISTRICT	JUDGESHIPS	CIVIL	CRIMINAL	HEARINGS	TOTAL	CIVIL	CRIMINAL	HEARINGS	TOTAL
ILLINOIS NORTHERN	22	469	43	2.84	514	384	47	19.82	452
ILLINOIS CENTRAL	4	279	102	4.27	385	281	122	29.25	432
ILLINOIS SOUTHERN	4	906	84	6.03	997	1334	85	39.50	1459
INDIANA NORTHERN	5	355	106	3.19	464	324	107	19.80	451
INDIANA SOUTHERN	5	553	81	1.44	635	488	82	7.20	577
WISCONSIN EASTERN	5	264	88	4.50	357	236	89	30.20	356
WISCONSIN WESTERN	2	490	106	3.69	600	415	117	25.50	557
TOTAL	47	3,316	610	25.96	3,952	3,462	649	171.27	4,284

NOTE: Case weights are based on the 2003-2004 district court case weighting study conducted by the Federal Judicial Center.

This table excludes civil cases arising by reopening, remand, or transfer to the district by the order of the Judicial Panel on Multidistrict Litigation.

This table includes defendants in all felony and class A misdemeanor cases, but includes only those petty offense defendants whose cases have been assigned to district judges. Remands and reopens for criminal defendants are excluded. This table excludes data for the territorial courts.

Data are reported for supervised release and probation hearings (both evidentiary and non-evidentiary) previously not presented in this table.

Data are obtained from the monthly reports of trials and other court activities conducted by resident and visiting judges.

Due to rounding, subtotals for weighted and unweighted civil, criminal, and revocation filings may not equal totals for weighted and unweighted filings.


### Civil / Criminal Table 2

Civil and Criminal Trials Completed, by District, During the Twelve Month Period Ended December 31, 2010

		CIVIL				CRIMINAL	
	TOTAL		ZOZ			NON	
DISTRICT	ALL TRIALS	TOTAL	JURY	JURY	TOTAL	JURY	JURY
ILLINOIS NORTHERN	320	191	96	95	129	72	57
ILLINOIS CENTRAL	95	31	16	15	64	43	21
ILLINOIS SOUTHERN	100	38	29	9	62	51	1 1
INDIANA NORTHERN	113	22	16	6	91	70	21
INDIANA SOUTHERN	77	32	21	1 1	45	36	9
WISCONSIN EASTERN	64	19	12	7	45	32	13
WISCONSIN WESTERN	39	26	12	14	13	5	8
TOTAL	808	359	202	157	449	309	140

NOTE: Includes trials conducted by district and appellate judges only. All trials conducted by magistrates are excluded. Includes land condemnation trials, hearings on temporary restraining orders and preliminary injunctions, hearings on contested motions and other contested proceedings in which evidence is introduced.

# SEVENTH CIRCUIT BANKRUPTCY COURTS TABLES



# Bankruptcy Table 1

Bankruptcy Petitions Commenced, Terminated and Pending During the Twelve Month Periods Ended December 31, 2009 and 2010

		FILED			TERMINATED	)	PENDING		
			PERCENT			PERCENT			PERCENT
DISTRICT	2009	2010	CHANGE 1	2009	2010	CHANGE 2	2009	2010	CHANGE 1
ILLINOIS NORTHERN	56,831	66,016	16.2	49,624	58,543	18.0	42,860	50,383	17.4
ILLINOIS CENTRAL	10,769	10,482	-2.7	9,727	10,302	5.9	9,775	9,961	1.9
ILLINOIS SOUTHERN	6,644	6,171	-7.1	6,122	6,725	9.8	10,579	10,025	-5.2
INDIANA NORTHERN	19,266	18,845	-2.2	16,811	18,627	10.8	19,106	19,278	1.1
INDIANA SOUTHERN	28,972	28,459	-1.8	25,533	27,259	6.8	35,930	37,149	3.3
WISCONSIN EASTERN	18,894	20,856	10.4	17,186	19,376	12.7	15,737	17,231	9.4
Wisconsin Western	8,908	9,567	7.4	8,121	9,259	14.0	5,848	6,156	5.2
TOTAL	150,284	160,396	6.7	133,124	150,091	12.7	139,835	150,183	7.4

 $<sup>^{1}</sup>$  Percent change not computed when fewer than ten cases reported for the previous period.

# **Bankruptcy Table 2**

Adversary Proceedings Commenced, Terminated and Pending During the Twelve Month Period Ended December 31, 2010

	PENDING	FILED	TERMINATED	PENDING
DISTRICT	01/01/10	2010	2010	12/31/10
ILLINOIS NORTHERN	1,152	2,923	2,175	1,900
ILLINOIS CENTRAL	238	338	354	222
ILLINOIS SOUTHERN	160	443	466	137
INDIANA NORTHERN	482	624	665	441
INDIANA SOUTHERN	916	889	1,023	782
WISCONSIN EASTERN	447	718	640	525
WISCONSIN WESTERN	238	382	369	251
TOTAL	3,633	6,317	5,692	4,258

### **Bankruptcy Table 3**

Business and Nonbusiness Bankruptcy Cases Commenced, by Chapter of the Bankruptcy Code, During the Twelve Month Periods Ended December 31, 2009 and 2010

	2009	2010		2009	2010	2009	2010	2009	2010	2009	2010
	TOTAL	TOTAL	PERCENT	CHAP	CHAP	CHAP	CHAP	CHAP	CHAP	CHAP	CHAP
DISTRICT	FILINGS	FILINGS	OF CHANGE	7	7	1 1	11	12	12	13	13
ILLINOIS NORTHERN	56,831	66,016	16.2	43,437	50,527	384	304	2	8	13,007	15,176
ILLINOIS CENTRAL	10,769	10,482	-2.7	8,458	8,356	30	18	5	5	2,276	2,103
ILLINOIS SOUTHERN	6,644	6,171	-7.1	4,131	3,734	30	20	3	1	2,479	2,415
INDIANA NORTHERN	19,266	18,845	-2.2	15,320	14,885	64	64	0	4	3,882	3,891
INDIANA SOUTHERN	28,972	28,459	-1.8	20,223	20,151	100	123	5	4	8,644	8,181
WISCONSIN EASTERN	18,894	20,856	10.4	14,683	16,260	81	35	5	12	4,120	4,549
WISCONSIN WESTERN	8,908	9,567	7.4	7,849	8,390	44	42	18	31	997	1,104
TOTAL	150,284	160,396	6.7	114,101	122,303	733	606	38	65	35,405	37,419

	TOTAL					
	Business	CHAP	CHAP	CHAP	CHAP	
DISTRICT	FILINGS	7	11	12	13	
ILLINOIS NORTHERN	1,839	1,510	270	8	51	
ILLINOIS CENTRAL	214	176	18	5	15	
ILLINOIS SOUTHERN	144	84	20	1	38	
INDIANA NORTHERN	308	212	59	4	32	
INDIANA SOUTHERN	610	438	117	4	51	
WISCONSIN EASTERN	537	441	30	12	54	
WISCONSIN WESTERN	393	300	30	31	32	
TOTAL	4,045	3,161	544	65	273	

	TOTAL				
	Non-Business	CHAP	CHAP	CHAP	
DISTRICT	FILINGS	7	1 1	13	
ILLINOIS NORTHERN	64,177	49,017	34	15,125	
ILLINOIS CENTRAL	10,268	8,180	0	2,088	
ILLINOIS SOUTHERN	6,027	3,650	0	2,377	
INDIANA NORTHERN	18,537	14,673	5	3,859	
INDIANA SOUTHERN	27,849	19,713	6	8,130	
WISCONSIN EASTERN	20,319	15,819	5	4,495	
WISCONSIN WESTERN	9,174	8,090	12	1,072	
TOTAL	156,351	119,142	62	37,146	

\* SECTION 101 OF THE U.S. BANKRUPTCY CODE DEFINES CONSUMER (NONBUSINESS) DEBT AS THAT INCURRED BY AN INDIVIDUAL PRIMARILY FOR A PERSONAL, FAMILY, OR HOUSEHOLD PURPOSE. IF THE DEBTOR IS A CORPORATION OR PARTNERSHIP, OR IF DEBT RELATED TO OPERATION OF A BUSINESS PREDOMINATES, THE NATURE OF THE DEBT IS BUSINESS.

NOTE: BECAUSE THE BANKRUPTCY DATABASE IS CONTINUALLY UPDATED, THE NUMBERS IN THIS TABLE MAY NOT MATCH THOSE IN PREVIOUSLY PUBLISHED TABLES.


NOTE: THESE FIGURES INCLUDE THE FOLLOWING CASES NOT REFLECTED ELSEWHERE:

#### CHAPTER 15


AZ 1 DE 26

NY, S 13

TX, S 1



# SEVENTH CIRCUIT PROBATION OFFICE TABLES



Probation Table 1

People Received for Supervision During the Twelve Month Period Ended December 31, 2010

	PERSONS Under		TOTAL		TERM OF			RECEIVED
	SUPERVISION	TOTAL	LESS		SUPERVISED		ВОР	BY
DISTRICT	01/01/10	RECEIVED	TRANSFERS	PROBATION 1	RELEASE	PAROLE <sup>2</sup>	Custody <sup>3</sup>	TRANSFER
ILLINOIS NORTHERN	2,525	971	921	142	771	8	0	50
ILLINOIS CENTRAL	679	311	281	25	254	2	0	30
ILLINOIS SOUTHERN	659	342	327	39	288	0	0	15
INDIANA NORTHERN	758	466	441	88	328	4	21	25
INDIANA SOUTHERN	652	277	258	43	207	8	0	19
WISCONSIN EASTERN	883	447	428	96	330	2	0	19
WISCONSIN WESTERN	316	126	117	25	91	1	0	9
TOTAL	6,472	2,940	2,773	458	2,269	25	21	167

People Removed from Supervision During the Twelve Month Period Ended December 31, 2010

								PERSONS
				TERM OF			REMOVED	UNDER
	TOTAL	LESS		SUPERVISED		BOP	BY	SUPERVISION
DISTRICT	REMOVED	TRANSFERS	PROBATION 1	RELEASE	PAROLE <sup>2</sup>	Custopy <sup>3</sup>	TRANSFER	12/31/10
ILLINOIS NORTHERN	953	897	200	688	9	0	56	2,546
ILLINOIS CENTRAL	274	257	22	232	3	0	17	716
ILLINOIS SOUTHERN	302	292	26	263	3	0	10	700
INDIANA NORTHERN	413	396	76	294	7	19	17	809
INDIANA SOUTHERN	260	235	28	204	3	0	25	669
WISCONSIN EASTERN	362	335	69	261	5	0	27	966
WISCONSIN WESTERN	126	116	10	105	1	0	10	316
TOTAL	2,690	2,528	431	2,047	31	19	162	6,722

 $<sup>^{1}</sup>$  Includes conditional release and probation.

 $<sup>^{2}</sup>$  Includes parole, special parole, mandatory release, and military parole

<sup>&</sup>lt;sup>3</sup> BOP = Bureau of Prisons